GLOBAL BASELINE AND LAYERING OF SUSTAINABILITY DISCLOSURES

NASPERS-PROSUS PERSPECTIVE

RONELL GOVENDER

INTEGRATED REPORTING COMMITTEE (IRC)
OF SOUTH AFRICA

ANNUAL CONFERENCE

2023

#IRCSAConf2023

EVERY FINANCIAL METRIC HAS AN IMPLICIT NON-FINANCIAL CONTEXT

People



- Training
- Support programs
- Development

Ethics and compliance



- Corruption-free
- Bribery-free
- License to operate

Positive social impact

Financial performance

		31 March	
	Notes	2023 US\$'m	2022 US\$'m
Continuing operations			
Revenue	13	5 765	5 220
Cost of providing services and sale of goods	14	(4 108)	(3 849)
Selling, general and administration expenses	14	(2 248)	(2 152)
Other (losses)/gains - net	15	(747)	(169)
Operating loss		(1 338)	(950)
Interest income	16	476	52
Interest expense	16	(555)	(398)
Other finance income/(cost) - net	16	18	(92)
Dividend income		61	-
Share of equity-accounted results	9, 10	5 174	9 257
Impairment of equity-accounted investments	9, 10	(1 742)	(581)
Dilution (losses)/gains on equity-accounted investments	9, 10	(252)	95
Gains on partial disposal of equity-accounted investments	9, 10	7 622	12 339
Net gains/(losses) on acquisitions and disposals	17	55	(1 127)
Profit before taxation		9 519	18 595
Taxation	19	(39)	(54)
Profit from continuing operations		9 480	18 541
Profit from discontinued operations	5	542	53
Profit for the year		10 022	18 594
Attributable to:			
Equity holders of the group		10 112	18 733
Non-controlling interests		(90)	(139)
		10 022	18 594
Per share information for the year from total operations (US cents) ¹			
Earnings per ordinary share N ²		745	1 243
Diluted earnings per ordinary share N ²		736	1 232
Per share information for the year from continuing operations (US cents) ¹	22		
Earnings per ordinary share N ²		705	1 240
Diluted earnings per ordinary share N ²		697	1 229

Data privacy



- Trust
- Reliability

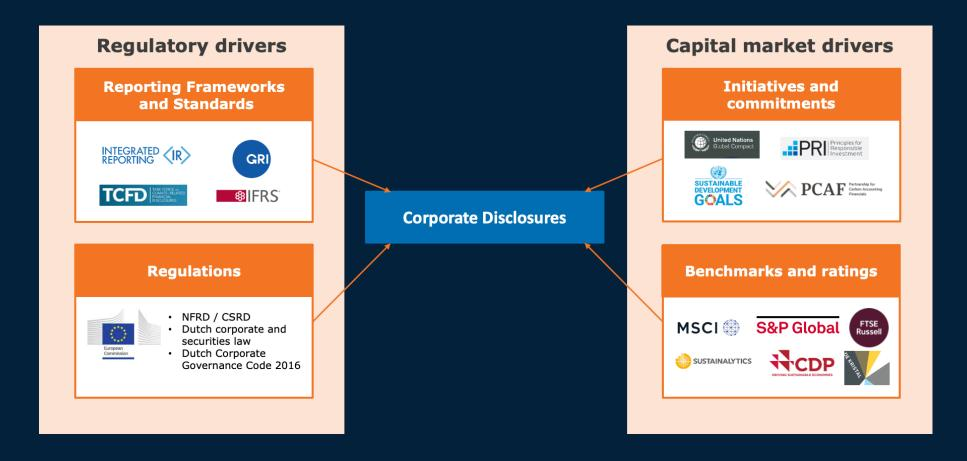
Governance



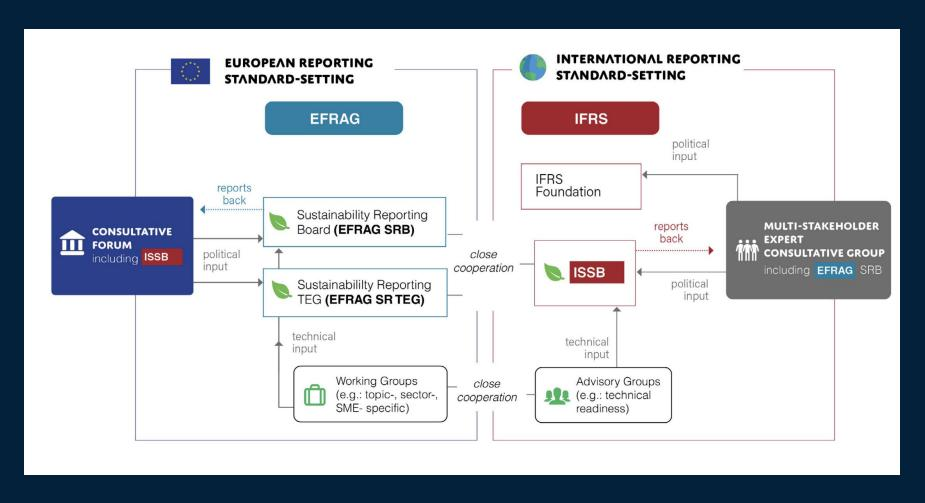
- Responsibility
- Commitment to values

Environmental responsibility

CODIFICATION OF ESG PERFORMANCE

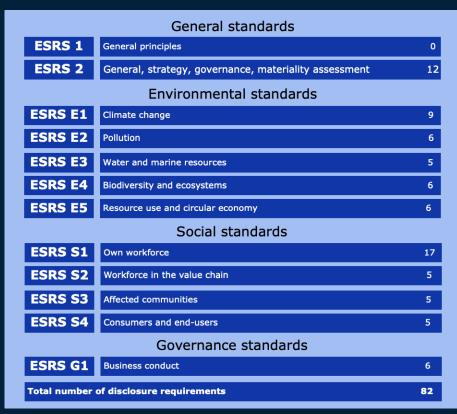


CSRD X ISSB: CONSULTATION AIMED AT INTEROPERABILITY

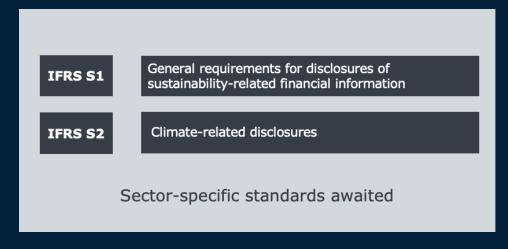


CSRD X ISSB: COMPARABLE DISCLOSURES WITH CSRD BEING MORE STRINGENT

CSRD



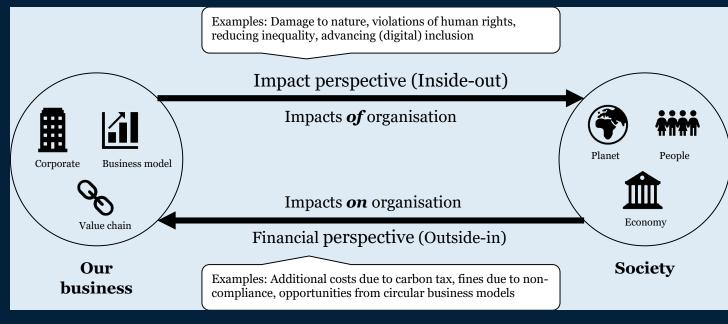
ISSB

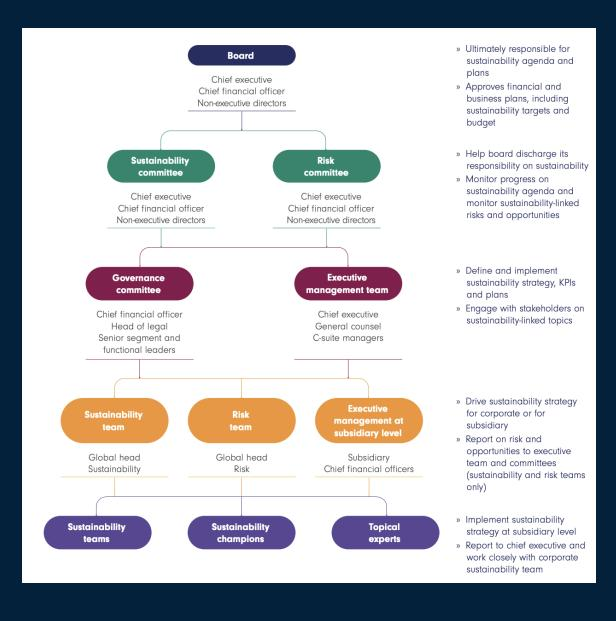


SINGLE MATERIALITY V/S DOUBLE MATERIALITY

CSRD MANDATES DOUBLE MATERIALITY PRINCIPLE AND COMPLIANCE WITH CSRD IS EXPECTED TO COVER ALL OTHER REQUIREMENTS



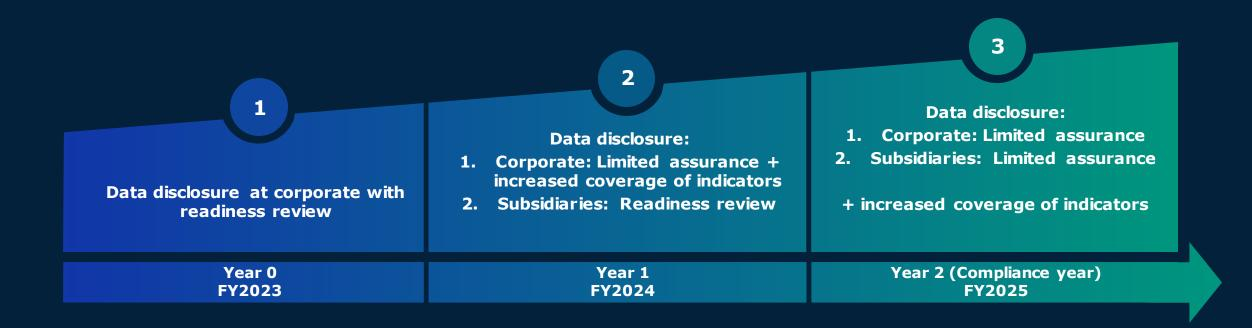




GOVERNANCE STRUCTURE AIMED TOWARDS ENSURING ACTION

- Regular cadence of board committee meetings (sustainability, risk, audit)
- ESG targets part of CEO/CFO short-termincentives and cascaded to management teams across the group

CSRD: LIMITED ASSURANCE JOURNEY



PROSUS-NASPERS CSRD ASSURANCE READINESS TIMELINE

